


Ecophon Gedina™ A


Ecophon Gedina™ A has an exposed grid system with each tile individually demountable for easy access to above soffit. Ecophon Gedina™ A is made for applications which require an easy install, suspended ceiling and meet standard functional demands.




SYSTEM RANGE

15	Size, mm	600x600	1200x600	1200×1200
	Connect T15	•	•	•
	Connect T24	•	•	•
	Thickness (THK)	15	15	15
	Inst. Diagr.	M118, M237	M118	M118

24/15









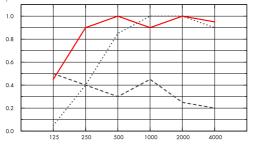
-1/1/~

Acoustic

Sound Absorption:

Test results according to EN ISO 354. Classification according to EN ISO 11654.

 $\alpha_{_{D'}}$ Practical sound absorption coefficient



- ···· Gedina A 15 mm, 50 mm o.d.s.
- Gedina A 15 mm, 200 mm o.d.s.
- --- Gedina A/gamma 15 mm, 200 mm o.d.s.
- o.d.s = overall depth of system

Frequency Hz	

	ТНК	o.d.s. mm		$lpha_{ m p'}$ Practical sound absorption coefficient					a	Sound absorption class
	mm	0.0.5. 11111	125 Hz	250 Hz	500 Hz	1000 Hz	2000 Hz	4000 Hz	α_{w}	
-	15	50	0.05	0.40	0.85	1.00	1.00	0.90	0.70	С
-	15	200	0.45	0.90	1.00	0.90	1.00	0.95	1.00	A
gamma	15	200	0.50	0.40	0.30	0.45	0.25	0.20	0.30	D

	THK mm	o.d.s. mm	NRC	SAA
-	15	50	0.80	
-	15	200	0.95	0.00
-	15	400	0.85	0.86

ТНК	AC(1.5)	D _{nfw}	CAC dB
mm	Articulation Class, ASTM E1111, ASTM E1110	Weighted normalized flanking level difference, ISO 10848-2	Ceiling Attenuation Class, ASTM 1414, ASTM E413
15	190	19	19

ر ال

Indoor Air Quality

Certificate / Label	SOR AIR COMP		
Eurofins Indoor Air Comfort®	IAC Gold	RANIFIED PROPUE	
French VOC	A+		

Carbon footprint

$\mathbb{P}^{\mathbb{Z}}$		kg CO2 equiv/m²	Life-cycle stages A1 to C4 from EPD, in conformity with ISO 14025 / EN 15804
	Gedina A	2,06	



Circularity

Minimum post-consumer recycled content	46%
Recyclability	Fully recyclable



Fire safety

Classification

intry		Class	The glass wool core of the tiles is tested and classified of
urope	en 13501-1	A2-s1,d0	non-combustible according to EN ISO 1182.



Humidity Resistance

Class C, RH 95% and 30°C



Visual appearance

White 500, nearest NCS colour sample S 0500-N, 84% light reflectance.



Cleanability

Daily dusting and vacuum cleaning. Weekly wet wiping.



Accessibility

The tiles are easily demountable. Minimum demounting depth according to installation diagrams.



Installation

Installed according to installation diagrams, installation guides and drawing aid. For information regarding minimum overall depth of system see quantity specification.



System weight

	kg∕m²	Weight information is indicative and subject to variation.
Gedina A	1,3	
Gedina A + Connect grid system	2,3	
Gedina A/Gamma	1,7	-
Gedina A/Gamma + Connect grid system	2,7	-



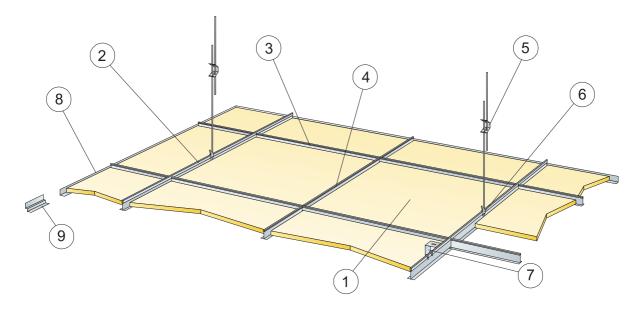
Mechanical properties

See table about Max live load and Min load bearing capacity and Functional demands, Mechanical properties at www.ecophon.com.

CE

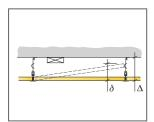
CE

Ecophon ceiling systems are CE marked according to the European harmonized standard EN13964:2014. CE marked construction products are covered by a Declaration of Performance (DOP) which enables customers and users to easily compare performance of products available on the European market.

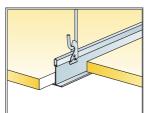


© Ecophon Group

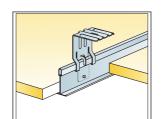
quantity specification (excl. wastage)		o Looph		
	Size, mm			
	600x600	1200×600	1200x1200	
1 Gedina A	2,8/m²	1,4/m²	0,7/m²	
2 Connect T24 or T15 Main runner, installed at 1200 mm centres (max. distance from wall 600 mm, can be extended up to 1200 mm if no live load between Main runner and wall).	0,9m/m²	0,9m/m²	0,9m/m²	
3 Connect T24 or T15 Cross tee, L=1200 mm, installed at 600 mm centres	1,7m/m²	1,7m/m²	0,9m/m²	
4 Connect T24 or T15 Cross tee, L=600 mm	0,9m/m²			
5 Connect Adjustable Hanger, installed at 1200 mm centres (max. distance from wall 600 mm)	0,7/m²	0,7/m²	0,7/m²	
6 Connect Hanger Clip (not to be used in swimming hall environments)	0,7/m²	0,7/m²	0,7/m²	
7 For direct installation: Connect Direct Bracket, installed at 1200 mm centres	0,7/m²	0,7/m²	0,7/m²	
8 Connect Angle Trim, fixed at 300 mm centres	as required	as required	as required	
9 Connect Shadow-line Trim, fixed at 300 mm centres	as required	as required	as required	
Δ Min. overall depth of system, with adjustable hanger: 100 mm, with direct bracket: 50 mm	-			
δ Min. demounting depth: 120 mm (130 mm with 1200x1200)	-	-	-	
For luminaire integration in panels use Connect Bridging	-	-	-	



See Quantity Specification



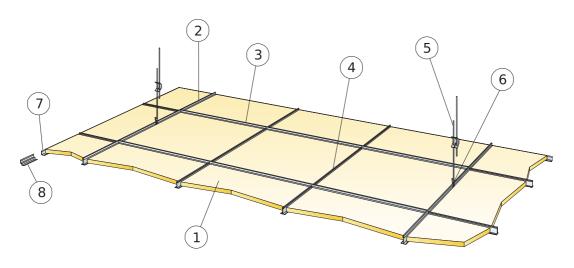
Suspension with adjustable hanger and clip



Suspension with direct bracket

00x600x15	load (N) 50	Min load bearing capacity (N) 160
200x600x15	50	160
200x1200x15	50	160

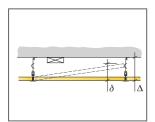
INSTALLATION DIAGRAM (M237) FOR ECOPHON GEDINA A, CONNECT T24 MAIN RUNNER INSTALLED AT 1800 MM CENTRES

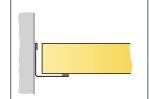


QUANTITY SPECIFICATION (EXCL. WASTAGE)

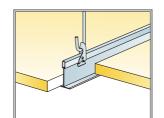
© Ecophon Group

	Size, mm 600x600	
l Gedina A	2,8/m²	
2 Connect T24 Main runner, installed at 1800 mm centres (max. distance from wall 600 mm, can be extended up to 1200 mm if no live load between Main runner and wall).	0,56m/m²	
3 Connect T24 Cross tee, L=1800 mm	1,7m/m²	
4 Connect T24 Cross tee, L=600 mm	1,1m/m²	
5 Connect Adjustable hanger, installed at 1200 mm centres (max. distance from wall 600 mm)	0,46/m²	
5 Connect Hanger clip	0,46/m²	
7 Connect Angle trim, fixed at 300 mm centres	as required	
3 Alt. Connect Shadow-line Trim, fixed c300	as required	
δ Min. demounting depth: 120 mm	-	
Δ Min. overall depth of system, with adjustable hanger: 100 mm, with direct bracket: 50 mm	-	





Straight cut, panel resting on wall trim



Suspension with adjustable hanger and clip

Size, mm Max live Min load bearing load (N) capacity (N) 600x600x15 20 160


Live load/load bearing capacity

See Quantity Specification



Ecophon Gedina[™] E

Ecophon Gedina™ E has a recessed visible grid and a tegular edge design, creating a ceiling with a shadow effect that accentuates each tile and partially conceals the grid system. For applications which require an easy install, suspended ceiling and meet standard functional demands.






Size, mm	600x600	
Connect T15	•	
Connect T24	•	

Connect T24	•	•
Thickness (THK)	15	15
Inst. Diagr.	M121, M270, M401	M121, M401

1200x600





Section of Gedina E system



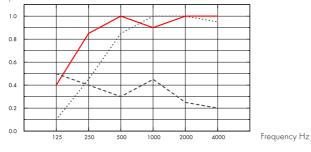
Acoustic



Sound Absorption:

Test results according to EN ISO 354. Classification according to EN ISO 11654, and the single value ratings for Noise Reduction Coefficient, NRC and Sound Absorption Average, SAA according to ASTM C 423.

 $\alpha_{_{D'}}$ Practical sound absorption coefficient



- ···· Gedina E 15 mm, 60 mm o.d.s.
- Gedina E 15 mm, 200 mm o.d.s.
- --- Gedina E/gamma 15 mm, 200 mm o.d.s.
- o.d.s = overall depth of system

	ТНК	odemm	$lpha_{ m p}$, Practical sound absorption coefficient				α"	Sound absorption class		
	mm	o.d.s. mm	125 Hz	250 Hz	500 Hz	1000 Hz	2000 Hz	4000 Hz	~~ _w	Sound absorption class
-	15	60	0.10	0.45	0.85	1.00	1.00	0.95	0.75	С
-	15	200	0.40	0.85	1.00	0.90	1.00	1.00	1.00	A
gamma	15	200	0.50	0.40	0.30	0.45	0.25	0.20	0.30	D

THK mm	o.d.s. mm	NRC	SAA
15	60	0.85	0.86
15	400	0.85	0.83

тнк	AC(1.5)	D _{nfw}	CAC dB
mm	Articulation Class, ASTM E1111, ASTM E1110	Weighted normalized flanking level difference, ISO 10848-2	Ceiling Attenuation Class, ASTM 1414, ASTM E413
15	190	19	19



Indoor Air Quality

Certificate / Label	Stoff AIR COAHE		
Eurofins Indoor Air Comfort®	IAC Gold	RANIFIED PROPUE	
French VOC	A+		

Carbon footprint

	kg CO2 equiv/m²	Life-cycle stages A1 to C4 from EPD, in conformity with ISO 14025 / EN 15804
Gedina E	2,62	



Circularity

Minimum post-consumer recycled content	44%
Recyclability	Fully recyclable



Fire safety

Country		Class	The glass wool core of the tiles is tested and classified as non-combustible according to EN ISO 1182.
Europe	EN 13501-1	A2-s1,d0	



Humidity Resistance

Class C, relative humidity 95% and 30°C, according to EN 13964:2014



Visual appearance

White 500, nearest NCS colour sample S 0500-N, 84% light reflectance.



Cleanability

Daily dusting and vacuum cleaning. Weekly wet wiping.



Accessibility

The tiles are easily demountable. Minimum demounting depth according to installation diagrams.



Installation

Installed according to installation diagrams, installation guides and drawing aid. For information regarding minimum overall depth of system see quantity specification.



System weight

	kg/m²	Weight information is indicative and subject to variation.
Gedina E	1,3	
Gedina E + Connect grid system	2,3	
Gedina E/Gamma	1,7	
Gedina E/Gamma + Connect grid system	2,7	

kg

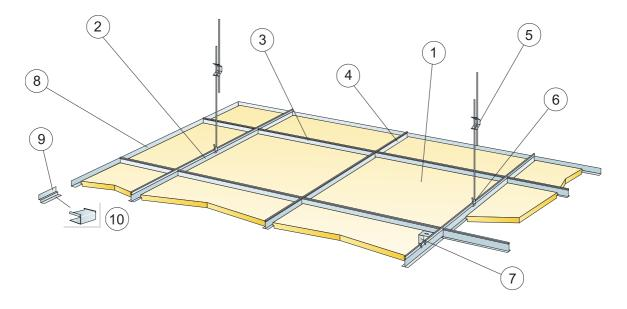
Mechanical properties

See table about Max live load and Min load bearing capacity and Functional demands, Mechanical properties at www.ecophon.com.

CE

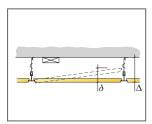
CE

Ecophon ceiling systems are CE marked according to the European harmonized standard EN13964:2014. CE marked construction products are covered by a Declaration of Performance (DOP) which enables customers and users to easily compare performance of products available on the European market.

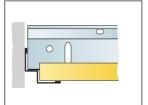


© Ecophon Group

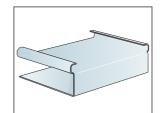
	Size, mm	
	600×600	1200×600
Gedina E	2,8/m²	1,4/m²
2 Connect T24 Main runner, installed at 1200 mm centres (max. distance from wall 600 mm, can be extended up to 1200 mm if no live load between Main runner and wall).	0,9m/m²	0,9m/m²
3 Connect T24 Cross Tee, L=1200 mm, installed at 600 mm centres	1,7m/m²	1,7m/m²
4 Connect T24 Cross tee, L=600 mm	0,9m/m²	
5 Connect Adjustable Hanger, installed at 1200 mm centres (max. distance from wall 600 mm)	0,7/m²	0,7/m²
o Connect Hanger Clip (not to be used in swimming hall environments)	0,7/m²	0,7/m²
7 For direct installation: Connect Direct Bracket, installed at 1200 mm centres	0,7/m²	0,7/m²
3 Connect Angle Trim, fixed at 300 mm centres	as required	as required
Connect Shadow-line Trim, fixed at 300 mm centres	as required	as required
10 Connect E-plug (for Connect Shadow-line Trim)	as required	as required
Δ Min. overall depth of system, with adjustable hanger: 110 mm, with direct bracket: 60 mm	-	-
δ Min. demounting depth: 120 mm (130 mm with 1200x1200)	-	-
For luminaire integration in panels use Connect Bridging	-	



See Quantity specification



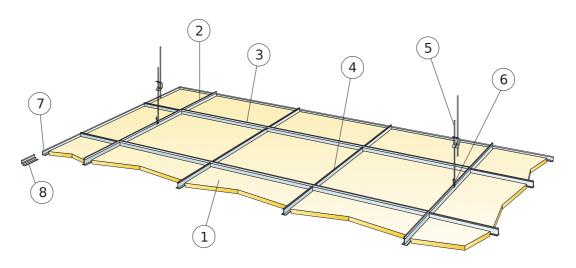
Straight cut, panel resting on shadow-line trim.



Connect E-plug



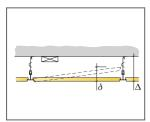
INSTALLATION DIAGRAM (M270) FOR ECOPHON GEDINA E, CONNECT T24 MAIN RUNNER INSTALLED AT 1800 MM CENTRES



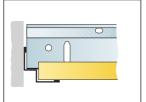
QUANTITY SPECIFICATION (EXCL. WASTAGE)

© Ecophon Group

	Size, mm 600x600
1 Gedina E	2,8/m²
2 Connect T24 Main runner, installed at 1800 mm centres (max. distance from wall 600 mm, can be extended up to 1200 mm if no live load between Main runner and wall).	0,56m/m²
3 Connect T24 Cross tee, L=1800 mm	1,7m/m²
4 Connect T24 Cross tee, L=600 mm	1,1m/m²
5 Connect Adjustable hanger, installed at 1200 mm centres (max. distance from wall 600 mm)	0,46/m²
6 Connect Hanger clip	0,46/m²
7 Connect Angle trim, fixed at 300 mm centres	as required
8 Alt. Connect Shadow-line Trim, fixed c300	as required
Δ Min. overall depth of system, with adjustable hanger: 110 mm, with direct bracket: 60 mm	-
δ Min. demounting depth: 120 mm	-
For luminaire integration in panels use Connect Bridging	-



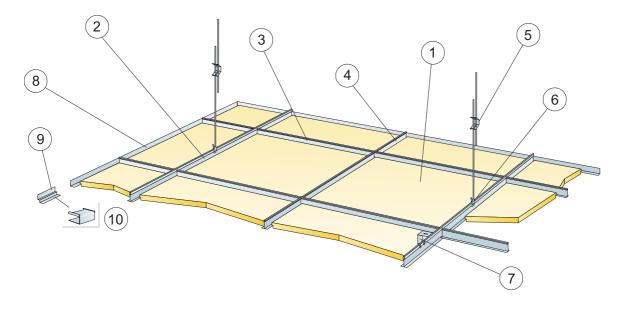
See Quantity specification



Straight cut, panel resting on shadow-line trim.

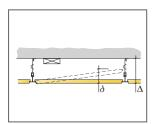
Connect E-plug

Size, mm Max live Min load bearing load (N) capacity (N) 600x600x15 20 160

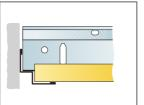


© Ecophon Group

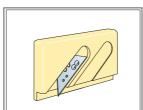
QUANTITY SPECIFICATION (EXCL. WASTAGE)			
	Size, mm	Size, mm	
	600×600	1200×600	
1 Gedina ET15	2,8/m²	1,4/m²	
2 Connect T15 Main runner, installed at 1200 mm centres (max. distance from wall 600 mm, can be extended up to 1200 mm if no live load between Main run and wall).	ner 0,9m/m²	0,9m/m²	
3 Connect T15 Cross tee, L=1200 mm, installed at 600 mm centres	1,7m/m²	1,7m/m²	
4 Connect T15 Cross tee, L=600 mm	0,9m/m²	-	
5 Connect Adjustable Hanger, installed at 1200 mm centres (max. distance from wall 600 mm)	0,7/m²	0,7/m²	
6 Connect Hanger Clip (not to be used in swimming hall environments)	0,7/m²	0,7/m²	
7 For direct installation: Connect Direct Bracket, installed at 1200 mm centres	0,7/m²	0,7/m²	
8 Connect Angle Trim, fixed at 300 mm centres	as required	as required	
9 Connect Shadow-line Trim, fixed at 300 mm centres	as required	as required	
Δ Min. overall depth of system, with adjustable hanger: 110 mm, with direct bracket: 60 mm	-	-	
δ Min. demounting depth: 120 mm		-	
For luminaire integration in panels use Connect Bridging	-	-	



See Quantity specification



Straight cut, panel resting on shadow-line trim.



Cutting tool E

